Mundella Primary School (URN: 118384)

Key stage 2

This is provisional data for 2018/19. CLA data is not currently available, so we are not publishing breakdowns of data such as disadvantaged which appeared previously. This information will be included in the revised release.

Also, any amendments made to this school's data will be reflected when we re-publish the data in a few months. National and local authority benchmarks may also change. Until these changes take effect, you may see differences between data on ASP and Compare school and college performance.

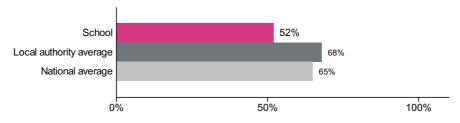
Progress in reading, writing and maths

Reading	Writing	Maths
Number of pupils = 27	Number of pupils = 27	Number of pupils = 26
Pupils with adjusted scores = 1	Pupils with adjusted scores = 0	Pupils with adjusted scores = 0
Average -1.77	Average 1.27	Below average -2.59

Reading, writing and maths combined

Percentage of pupils achieving the expected standard or higher

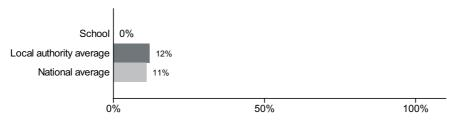
Number of pupils = 29



Percentage achieving the expected standard or higher

Percentage of pupils achieving the higher standard

Number of pupils = 29

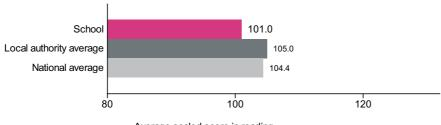


Percentage achieving the higher standard

Average scaled score in:

Reading

Number of pupils = 29



Average scaled score in reading

Maths

Number of pupils = 29



Average scaled score in maths